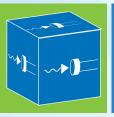
HORIBA Scientific




DSS-IGA(1-9)010

Indium Gallium Arsenide Solid State Detector

ELEMENTAL ANALYSIS
FLUORESCENCE
GRATINGS & OEM SPECTROMETERS
OPTICAL COMPONENTS
FORENSICS
PARTICLE CHARACTERIZATION
R A M A N
SPECTROSCOPIC ELLIPSOMETRY
SPR IMAGING

An indium gallium arsenide photodiode, available in three different cooling levels, provides good spectral response in the near-IR.







If you need a single point detector to measure signals in the NIR spectral region, the solid state InGaAs detector from HORIBA Scientific is an excellent choice. With high sensitivity (D*) and three options for ambient, thermoelectric, or liquid nitrogen cooling, responsivity extends from 1000 nm to 2100 nm. This is one of a number of single point detectors available from HORIBA Scientific. Contact us for further information.

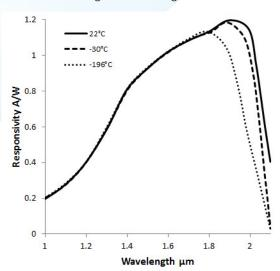
Used in conjunction with optically optimized housings, these detectors integrate seamlessly with HORIBA's extensive selection of monochromators. In addition, the SpectrAcq2 acquisition module allows for software integration with LabSpec, SynerJY, or LabVIEW. With all of the additional Optical Building Blocks available from HORIBA, a user can easily go from individual components to a complete spectroscopy solution.





Features and Benefits

- Wide spectral responsivity from 1000 nm to 2100 nm
- High sensitivity (D*~10¹²)
- Compact ambient and TE detector housing
- Down-looking LN2 housing



Accessories

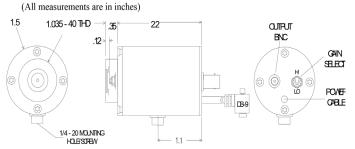
Various accessories are available for powering the detectors, optically coupling detectors to HORIBA monochromators, and data acquisition.

- Power supply for TE cooled detector, DSS-15V-TEP
- Power supply for ambient and LN2 detector, DSS-15VP
- Mirror-based housing, 1427C
- BNC cable, J30646
- SpectrAcq2 data acquisition module
- SMA fiber adapter, DSS-SMA
- Dual 1427C housing adapter, J23078370
- Dual detector housing, J23079050
- BNC switchbox for dual detectors, SWB-AB

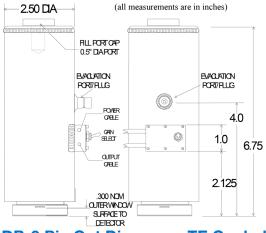
Specifications

| Part number | DSS-IGA010A | DSS-IGA010T | DSS-IGA010L |
|--------------------------------|--|--|---|
| Detector type | 1 mm diameter indium gallium arsenide photodiode | | |
| Operating temperature (°C) | 22°C ambient | -30°C TE cooled | -196°C LN2 cooled |
| Operating wavelength (µm) | 1.0 – 2.1 μm | 1.0 – 2.1 μm | 1.0 – 1.9 µm |
| Responsivity (V/W @ peak) | $0.9 \times 10^7 / 0.9 \times 10^6$ | $1.2 \times 10^7 / 10^6$ | 2.0 x 10 ⁹ / 2.0 x 10 ⁸ |
| Noise (V/Hz ^{1/2}) | 5.0 x 10 ⁻⁶ /10 ⁻⁷ | 1.0 x 10 ⁻⁶ /10 ⁻⁷ | |
| NEP pk, (W/Hz ^{1/2}) | < 5 x 10 ⁻¹³ | < 1.0 x 10 ⁻¹³ | < 2 x 10 ⁻¹⁴ |
| Detectivity (D*) | 1.77 x 10 ¹² | 8.86 x 10 ¹² | 4.43 x 10 ¹³ |
| Bandwidth (-3dB - Hz, typical) | DC – 2 kHz | DC – 2 kHz | DC - 500 / 2000 Hz |
| Power requirements | ± 9 VDC to ± 15 VDC | | |
| Connections | BNC signal output. Shielded power cable terminated with a DB-9 connector directly couples the unit with the PS/TC-1 Low Noise Power Supply / Controller. | | |

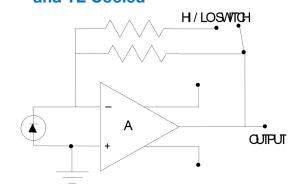
Mechanical Dimensions, Ambient and TE Housing

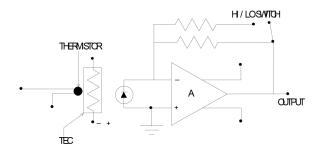


Electrical Diagrams, Ambient/LN2 and TE Cooled



Electrical Diagrams, Ambient/LN2 and **TE Cooled**





DB-9 Pin Out Diagrams, TE Cooled [Ambient/LN2]



- 1. Cooler (+) [No connect]
- **6.** +V
- 2. Cooler (-) [No connect]
- **7.** -V
- 3. Thermistor [No connect]
- 8. GND
- 4. Thermistor [No connect]
- 9. Case GND
- **0.** 0000





info.sci@horiba.com

www.horiba.com/opticalbuildingblocks

USA: +1 732 494 8660 **UK:** +44 (0)20 8204 8142 **China:** +86 (0)21 6289 6060 France: +33 (0)1 69 74 72 00 ltaly: +39 2 5760 3050 Brazil: +55 (0)11 5545 1500

Germany: +49 (0)89 4623 17-0 **Japan:** +81 (0)3 6206 4721 **Other:** +1 732 494 8660



